


Momentum

Gilbert Dupont Forum May, 25 2023








Agenda

Ol. 2022 TAKEAWAYS

02. 2022 RESULTS

03. **2023 GUIDANCES**

04. Q&A







2022 Takeaways

Mathias Hautefort, CEO





Our mission: the digital entertainment

Netgem's mission and ambition is to simplify the lives of their customers and telecom operator partners, allowing them to focus on what matters most : broadband service roll-out.

Netgem platform is a **key intermediary** for creating added value between content publishers (video, gaming) and distributors.





What makes us unique

Our technology has been established in the digital entertainment market for 25 years

A team of video experts comprising more than 70 people


Our business model is flexible and recurring, as B2B or B2B2C

The European dimension of our operator customers

Content partners that are local or global

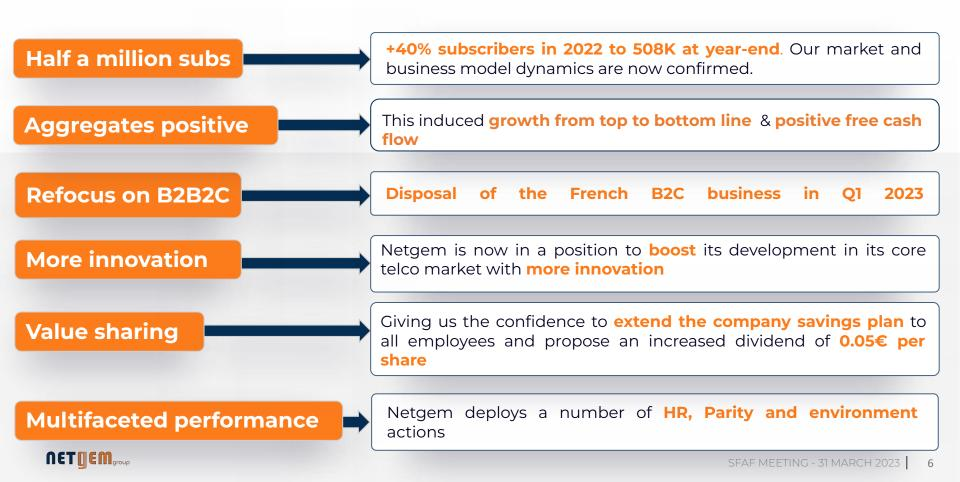
a CSR approach at each stage of operations

Over
600,000
subscribers
and
growing...
thanks to our
operator and
content partners





2022 in a nutshell: Growth, value sharing, refocus



Growth: 30 Telco & 100 Content partners trust us

Netgem is supporting more than 30 telecom operators by providing them with the most effective solutions: box, platform, Content as a Service, TV, VOD, SVOD, AVOD and FAST channels.

In addition, Netgem gives to 100 content editors a unique opportunity to develop their entertainment and video services, both free and paid.







Major operational achievements of the year









Launch of ZeopTV fully-managed by Netgem (Zeop is #1 independent mobile and FTTH operator in La Réunion) in October 2022.

Launch of TalkTalk TV 4K best-of-class product in the UK with unique integration of Sky NowTV, Amazon Prime Video, TikTok, Netflix, Britbox, Freeview Play.

Create an
added value
platform for
right-owners
(e.g. Gaumont
Classique)

Extension of the agreement with **Elisa** (Finland) with the inclusion of **androidTV** technology



Multifaceted performance



HUMAN RESOURCES

44 years old average age **8 9,6 years** average seniority

86% of "CDI" contracts

based in Paris, Montpelier and London



GENDER PARITY

27%

women in total headcount

33%

women in the executive committee



ENVIRONMENT

Green Streaming

Reduce energy mode

Hardware refurbishment & transport mode : reduction of 26% of carbon footprint per unit in 2022 vs 2021







2022 Financial **Results**

Sandrine Alexandre,





Strong momentum in 2022





From top to bottom line, all aggregates are **growing**.



This performance is supported by growth of subscribers base with positive impact on ARR



Free cash flow and net result group share are now both positive.



Strong momentum maintained as evidenced by H2 compared to H1 2022



All KPIs growing

From top-line to bottom-line

IFRS DATA in million of euros	FY 2022	FY 2021	% CHANGE
Revenue	36.3	28.3	+28%
Gross profit	20.1	17.6	+14%
Opex	(13.2)	(13.3)	0%
EBITDA	6.8	4.3	+58%
EBITA	(0.2)	(2,5)	+93%
Current operating income	(2.1)*	(4.4)*	+52%

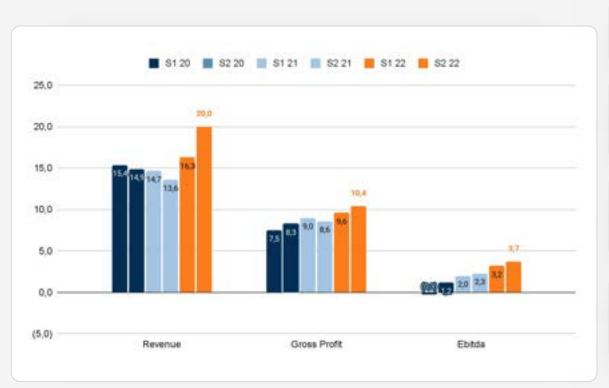
consolidated scope in January 2020.

Growing profit gross combined with cost enabled control significant improvement in EBITDA in FY 2022 (+58%).

EBITA stands at -€0.2m in FY 2022 but has turned positive in the second half of FY 2022 at +€0.1m.



Accelerated growth in H2 2022





6.8 M€ in 2022 vs 4.3 M€ in 2021



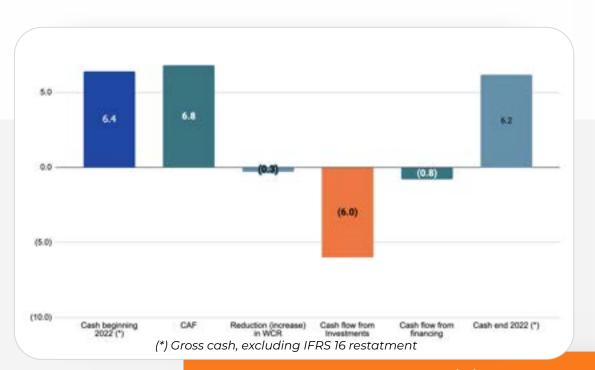
Positive Net Result Group Share

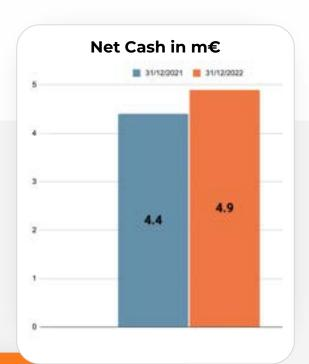
IFRS DATA in million of euros	2022	2021
Operating result	(2.2)	(3.7)
Financial result	(0.1)	(0.1)
Taxes	1.0	0.5
Net result (Group share)	0.1	(1.3)

Positive net result group share in 2022



Stable cash position after (growing) dividend





Net cash (excl. IFRS 16) 31/12/2022 4.9M€ vs. 4.4M€ at 31/12/2021. Impact of the sale of the French B2C fiber business in H1 2023 has been taken into account in the financial debt as at end of 2022.



Value sharing



Confident in the Group's capacity to generate cash, the Board will propose a dividend distribution of 0.05€ per share at the next AGM (vs. 0.03€ in 2022).

Dividend

4,5% (based on share price at market close yesterday)

PEE: All employees will be able to benefit through the generalization of the PEE in Netgem shares with a 100% matching contribution by the company 'Macron Bonus': France +UK



Enhanced shareholders stability

Committed reference shareholder:

J2H now owning near 30%



Sharing value:

Management and employees now owning near 5%







2023 Guidances

Mathias Hautefort,





Strategic refocus on B2B2C

Addressing one market:
Operated digital entertainment

- Focus on platform business:

 Transitioning hardware to androidTV
- Streamlined operations:
 Agile organization and product focus





Innovation roadmap for Netgem Platform

Ambition to harness the convergence of cloud-based contents (TV, VOD, Gaming) Providing the essential link in the relationship between content-owners and telcos partners

partnerships
with current
customers
and winning
new
customers

Extending our





Guidances

Making our partners' customers dream with our innovative new entertainment products

Growth of subscribers base exceeding and ARR exceeding 25% Continuing improvement of our profitability and cash flow generation

Continue to share value with our teams and shareholders Continue to increase our ESG's commitment



Q&A





Thank you!







Appendix





Cash flow 2022

IFRS DATA in million of euros	2022	2021
Cash flow from operating activities(A)(*)	6,6	6,0
Of which : Cash flow before tax payment	6,8	5,1
Taxes	0	
Reduction (increase) in WCR	(0,3)	0,9
Cash flow from investments (B)	(6,0)	(6,8)
Operating cash flow (A+B) (*)	0,5	(0,9)
Cash flow from financing (C) (*)	(0,8)	(2,9)
Of which : Dividends	(0,9)	
Net purchase of treasury shares	(0,2)	0,2
ssuance/Redemption of borrowings and financial debt	0,2	(3,1)
Discontinued operations & currency variation (D)	-	1.0
Net change in cash (A+B+C+D)	(0,3)	(3,7)

Netgem's activity generated €6.6 million of cash in 2022, compared with €6.0 million in the previous year, FBITDA.

subscribers' base.

Cash flows from financing activities mainly reflect the payment of the annual dividend in June 2022.



Equity and debt, net cash

IFRS DATA in million of euros	2022	2021
Equity and debt		
Equity, Group share	23,5	24,0
Current and non-current financial liabilities	1,3	2,0
Analysis of net cash		
A - Cash	6,2	6,4
B - Current financial liabilities	0,5	1,8
C - Current net cash (A)-(B)	5,7	4,6
D - Non current financial liabilities	0,8	0,2
E - Net cash (C)-(D) before IFRS 16 impact	4,9	4,4
F - IFRS 16 standard impact	1,6	0,4
G - Net Cash (E)-(F)	3,3	4,0

As of December 31, 2022, the gross cash position is €6.2 million and the net cash position is €4.9 million

